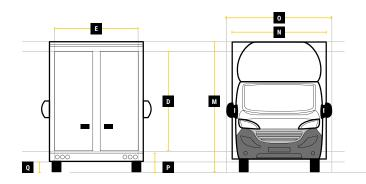
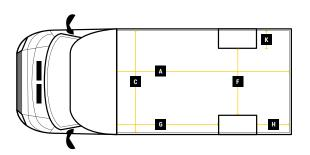


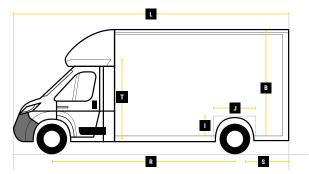
DIMENSIONS

GIANTMAX

L 5.6M H 2.3M W 2.1M









MAX PAYLOAD UP TO 1370KG



MAX VOLUME UP TO 28M³

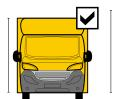


	Internal Cargo Dimensions	
Α	Load Length	5600mm
В	Load Height	2300mm
С	Load Width	2100mm
D	Height through rear doors	2105mm
Е	Width through rear doors	1935mm
F	Between Wheel Arches	1390mm
G	Bulk Head to Wheel Arches	2710mm
Н	Wheel Arch to Rear Frame	2020mm
I	Wheel Arch Height	310mm
J	Wheel Arch Length	870mm

	Exterior Dimensions	
K	Wheel Arch Width	355mm
L	Total Length	8200mm
М	Total Height	2865mm
N	Total Width Excluding Mirrors	2140mm
0	Total Width Including Mirrors	2490mm
Р	Loading Height [Std Susp]	550mm
Q	Ground Clearance	320mm
R	Wheel Base	4700mm
S	Rear Overhang	2070mm
T	Cab Height	1750mm

All calculations are dependent upon the final build specification. Payload includes 1/4 tank of fuel without driver. Dimensions and specifications are based on rear barn door configuration. Terms & conditions apply.

INTERNAL CARGO ROOF HEIGHT OPTIONS











INTERNAL CARGO WIDTH OPTIONS





2.3m (7ft 5")

2.5m (8ft 2")

2.7m (8ft 8")

2.9m (9ft 5")

2.1m (6ft 9")

2.3m (7ft 5")